DONGGUANG OPSCO OPTOELECTRONICS CO., LTD

Dongguang Factory: Side of fast in the east, Yucai Road, Dongshan Country, Qishi Town, Dongguan City.

Dongguan Tel: (769)82632725

Dongguan Fax: (769)82632735

SK6812

SPECIFICATION INTEGRATED LIGHT SOURCE INTELLIGENT CONTROL OF CHIP-ON-TOP SMD TYPE LED

Document No.: SPC/SK6812

Model No.: SK6812

Description: 5.5x5.0x1.6mm Top SMD Type 0.2Watt Power tegrated

light source Intelligent control LED

Rev. No.: 02

Date: 2015-07-08

正式规格书





DONGGUANG OPSCO OPTOELECTRONICS CO., LTD

Dongguang Factory: Side of fast in the east, Yucai Road, Dongshan Country, Qishi Town, Dongguan City.

Dongguan Tel: (769)82632725

Dongguan Fax: (769)82632735

INTEGRATED LIGHT SOURCE INTELLIGENT CONTROL

OF CHIP-ON-TOP SMD TYPE LED

Model: SK6812

1. Product Overview:

SK6812 is a smart LED control circuit and light emitting circuit in one controlled LED source, which has the shape of a 5050 LED chip. Each lighting element is a pixel, and the intensities of the pixels are contained within the intelligent digital interface input. The output is driven by patented PWM technology, which effectively guarantees high consistency of the color of the pixels. The control circuit consists of a signal shaping amplification circuit, a built-in constant current circuit, and a high precision RC oscillator.

The data protocol being used is unipolar NRZ communication mode. The 24-bit data is transmitted from the controller to DIN of the first element, and if it is accepted it is extracted pixel to pixel. After an internal data latch, the remaining data is passed through the internal amplification circuit and sent out on the DO port to the remaining pixels. The pixel is reset after the end of DIN. Using automatic shaping forwarding technology makes the number of cascaded pixels without signal transmission only limited by signal transmission speed.

The LED has a low driving voltage (which allows for environmental protection and energy saving), high brightness, scattering angle, good consistency, low power, and long life. The control circuit is integrated in the LED above.

2. Main Application Field:

- Full color LED string light, LED full color module, LED super hard and soft lights, LED guardrail tube, LED appearance / scene lighting
- LED point light, LED pixel screen, LED shaped screen, a variety of electronic products, electrical equipment etc..

3. Description:

- Top SMD internal integrated high quality external control line serial cascade constant current IC;
- control circuit and the RGB chip in SMD 5050 components, to form a complete control of pixel, color mixing uniformity and consistency;
- •built-in data shaping circuit, a pixel signal is received after wave shaping and output waveform distortion will not guarantee a line;
- ●The built-in power on reset and reset circuit, the power does not work;
- gray level adjusting circuit (256 level gray scale adjustable);
- red drive special treatment, color balance;
- line data transmission;
- plastic forward strengthening technology, the transmission distance between two points over 10M;
- Using a typical data transmission frequency of 800 Kbps, when the refresh rate of 30 frames per sec

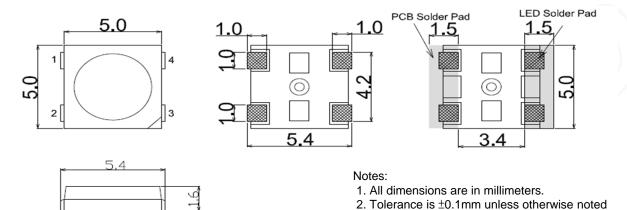
DONGGUANG OPSCO OPTOELECTRONICS CO., LTD

Dongguang Factory : Side of fast in the east, Yucai Road, Dongshan Country, Qishi Town, Dongguan City.

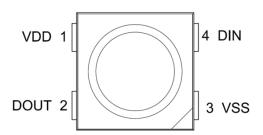
Dongguan Tel: (769)82632725

Dongguan Fax: (769)82632735

4. Mechanical Dimensions:

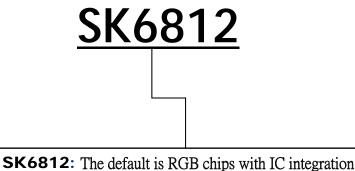


5. PIN configuration



NO.	Symbol	Function description
1	VDD	Power supply LED
2	DOUT	Control data signal output
3	VSS	Ground
4	DIN	Control data signal input

6. General Information



Document No.: SPC / SK6812 Rev. No.: 02

DONGGUANG OPSCO OPTOELECTRONICS CO., LTD

Dongguang Factory: Side of fast in the east, Yucai Road, Dongshan Country, Qishi Town, Dongguan City.

Dongguan Tel: (769)82632725

Dongguan Fax: (769)82632735

7. Absolute Maximum Ratings (Ta=25°C,VSS=0V):

Parameter	Symbol	Range	Unit
Power supply voltage	VDD	+3.5~+5.5	V
Logic input voltage	V _{IN}	-0.5∼VDD+0.5	V
Working temperature	Topt	-40~+85	$^{\circ}$ C
Storage temperature	Tstg	-50~+150	$^{\circ}\! \mathbb{C}$
ESD pressure	V _{ESD}	4K	V

8. The electrical parameters (unless otherwise specified, TA=-20 \sim +70 °C, VDD=4.5 \sim 5.5V, VSS=0V):

Parmeter	Symbol	Min	Typical	Max	Unit	Test conditions
The chip supply voltage	VDD		5.2		٧	—
R/G/B port pressure	VDS,M AX			26	٧	
DOUT drive	IDOH		49	-	mA	DOUT conect ground, the maximum drive current
capability	IDOL		-50	0	mA	DOUT conect +, the largest current
The signal	VIH	3.4	-	ł	V	
input flip threshold	VIL			1.6	٧	VDD=5.0V
The frequency of PWM	FPWM		1.2		KHZ	
Static power consumption	IDD		1		mA	

9. The dynamic parameters (Ta=25 $^{\circ}$ C):

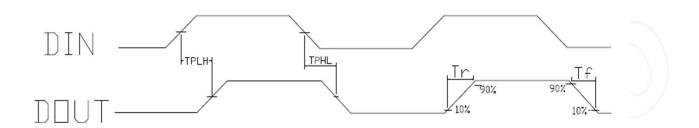
Parameter	Symbol	Min	Typical	Max	Unit	Test conditions	
The speed of data transmission	fDIN		800		KHZ	The duty ratio of 67% (data 1)	
DOUT transmission	TPLH			500	ns	DIN DOUT	
delay	TPHL			500	ns	DIN→DOUT	
IOUT Rise/Drop	Tr		100		ns	VDS=1.5	
Time	Tf		100		ns	IOUT=13mA	

DONGGUANG OPSCO OPTOELECTRONICS CO., LTD

Dongguang Factory: Side of fast in the east, Yucai Road, Dongshan Country, Qishi Town, Dongguan City.

Dongguan Tel: (769)82632725

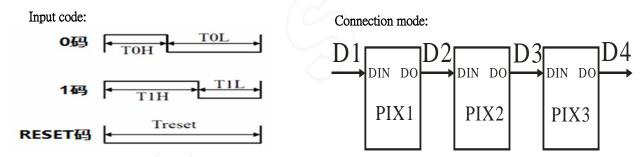
Dongguan Fax: (769)82632735



10. The data transmission time (TH+TL=1.25µs±600ns):

ТОН	0 code, high level time	0.3µs	±0.15µs
TOL	0 code, low level time	0.9µs	±0.15µs
TIH	1 code, high level time	0.6µs	±0.15µs
TIL	1 code, low level time	0.6µs	±0.15µs
Trst	Reset code, low level time	80µs	

11. Timing waveform:



12. The method of data transmission:

			r	eset cod				
	l			>=80us			reset of	code
	Data	a refresh cy	cle 1——			Data refresh	cycle 2——	
D1	first 24 bit	second 24 blt	third 24 bit		first 24 bit	second 24 blt	third 24 bit	
D1								
D2		second 24 blt	third 24 bit			second 24 blt	third 24 bit	
D3			third 24 bit				third 24 bit	
D4								

Note: the D1 sends data for MCU, D2, D3, D4 for data forwarding automatic shaping cascade circuit.

DONGGUANG OPSCO OPTOELECTRONICS CO., LTD

Dongguang Factory : Side of fast in the east, Yucai Road, Dongshan Country, Qishi Town, Dongguan City.

Dongguan Tel: (769)82632725

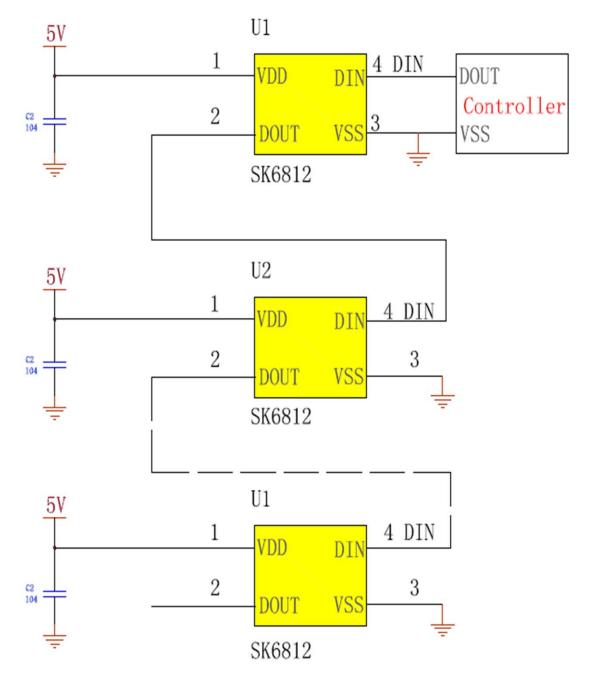
Dongguan Fax: (769)82632735

13. The data structure of 24bit:

G7	G6	G5	G4	G3	G2	G1	G0	R7	R6	R5	R4
R3	R2	R1	R0	В7	В6	B5	B4	В3	B2	B1	В0

Note: high starting, in order to send data (G7 - G6 -B0)

14. The typical application circuit:



DONGGUANG OPSCO OPTOELECTRONICS CO., LTD

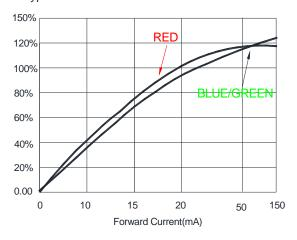
Dongguang Factory: Side of fast in the east, Yucai Road, Dongshan Country, Qishi Town, Dongguan City.

Dongguan Tel: (769)82632725

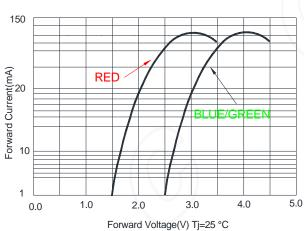
Dongguan Fax: (769)82632735

15. Standard LED Performance Graph:

Typical Relative Luminous Flux vs. Forward Current



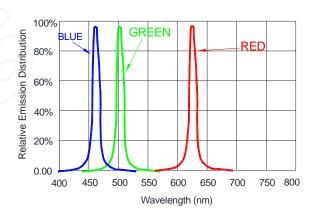
Forward Voltage vs. Forward Current



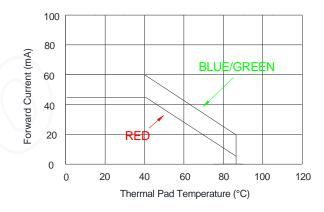
Thermal Pad Temperature vs. Relative Light Output

120% **BLUE/GREEN** Normalized Luminous Flux 100% 80% 60% 40% 20% 0.00 0 20 40 60 80 100 120 Thermal Pad Temperature (T=25°C)

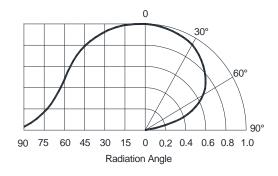
Wavelength Characteristics



Thermal Pad Temperature vs. Forward Current



Typical Radiation Pattern 120°



DONGGUANG OPSCO OPTOELECTRONICS CO., LTD

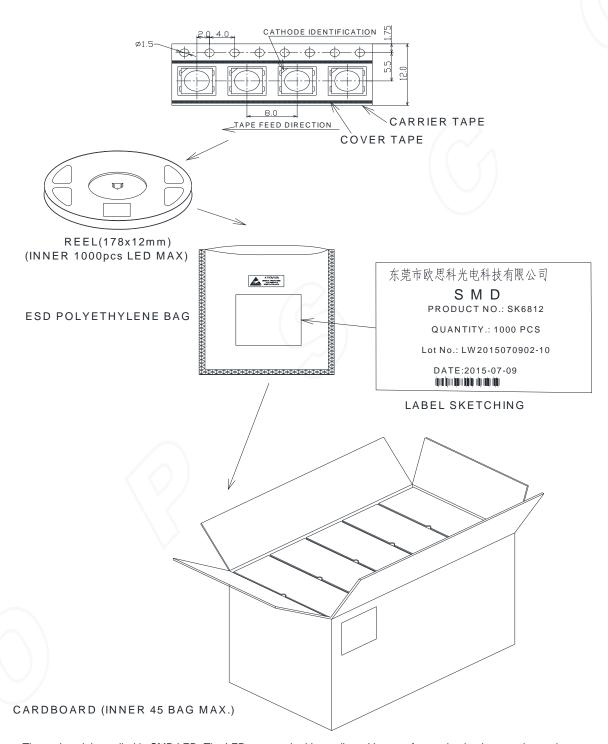
Dongguang Factory : Side of fast in the east, Yucai Road, Dongshan Country, Qishi Town, Dongguan City.

Dongguan Tel: (769)82632725

Dongguan Fax: (769)82632735

16. Packaging Standard:

SK6812



The reel pack is applied in SMD LED. The LEDs are packed in cardboard boxes after packaging in normal or antielectrostatic bags. cardboard boxes will be used to protect the LEDs from mechanical shocks during transportation. The boxes are not water resistant and therefore must be kept away from water and moisture.

DONGGUANG OPSCO OPTOELECTRONICS CO., LTD

Dongguang Factory: Side of fast in the east, Yucai Road, Dongshan Country, Qishi Town, Dongguan City.

Dongguan Tel: (769)82632725

Dongguan Fax: (769)82632735

TOP SMD LED Application Notes

1. Features

The Purposes of making OPSCO's customers and users to have a clear understanding on the ways how to use the LED.

2. Description

Generally. The LED can be used the same way as other general purposed semiconductors. When using OPSCO's TOP SMD LED, the following precautions must be taken to protect the LED.

3. Cautions

3.1. Dust & Cleaning

This emitter has a silicone surface, There are many benefits to the silicone surface in terms of optical properties and improved reliability. However, silicone is a softer material and prone to attract dust. While a minimal amount of dust and debris on the LED will not cause significant reduction in illumination, steps should be taken to keep the emitter free of dust.

These include keeping the LEDs in the manufacturer's package prior to assembly and storing assemblies in an enclosed area after installing the emitters.

Surface condition of this device may change when organic solvents such as trichloroethylene or acetone were applied.

Avoid using organic solvent, it is recommended that isopropyl be used as a solvent for cleaning the LEDs. When using other solvents, it should be confirmed beforehand whether the solvents will dissolve the package and the resin of not.

Do not clean the LEDs by the ultrasonic. When it is absolutely necessary, the influence as ultrasonic cleaning on the LEDs depends on factors such as ultrasonic power. Baking time and assembled condition. Before cleaning, a pre-test should be done to confirm whether any damage to the LEDs will occur.

3.2. Moisture Proof Package

In order to avoid the absorption of moisture during transportation and storage, LED are packed in the aluminum envelop, A desiccant is included in the aluminum envelop as it absorbs moisture. When moisture is absorbed into the AMT package it may vaporize and expand during soldering. There is a possibility that this can cause exfoliation of the contacts and damage to the optical characteristics of the LEDs. For this reason, the moisture proof package is used to keep moisture to a minimum in the package.

3.3. Storage

In order to avoid the absorption of moisture, It is recommended to store SMD LED (in bulk or taped) in the dry box (or the desiccator) with a desiccant, Otherwise to store them in the following environment as recommended.

a. Temperature: 5℃~30℃ b. Humidity: 60% RH Max

It is recommended to solder the LED as soon as possible after unpacking the aluminum envelop, But in case that the LED have to be left unused after unpacking envelop again is requested.

The LED should be soldering within 1 hours after opening the package.

If baking is required, A baking treatment should be performed as follows:

70°C±5°C for more than 24 hours.

DONGGUANG OPSCO OPTOELECTRONICS CO., LTD

Dongguang Factory: Side of fast in the east, Yucai Road, Dongshan Country, Qishi Town, Dongguan City.

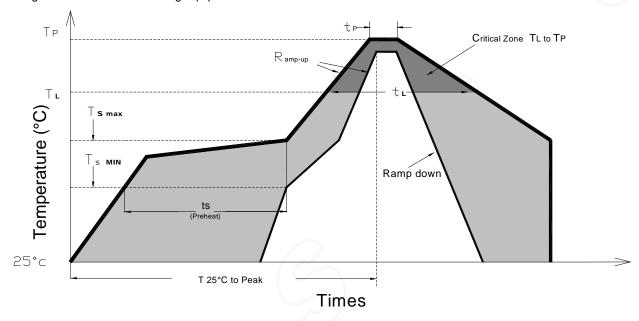
Dongguan Tel: (769)82632725

Dongguan Fax: (769)82632735

3.4. Reflow Soldering Characteristics

In testing, OPSCO has found S50 LEDs to be compatible with JEDEC J-STD-020C, using the parameters listed below. As a general guideline OPSCO recommends that users follow the recommended soldering profile provided by the manufacturer of solder paste used.

Note that this general guideline is offered as a starting point and may require adjustment for certain PCB designs and Configurations of reflow soldering equipment.



Profile Feature	Lead-Based Solder	Lead-Free Solder
Average Ramp-Up Rate (Ts _{max} to Tp)	3℃/second max.	3℃/second max.
Preheat: Temperature Min (Ts _{min})	100℃	150℃
Preheat: Temperature Min (Ts _{max})	150℃	200℃
Preheat: Time (ts _{min to} ts _{max})	60-120 seconds	60-180 seconds
Time Maintained Above: Temperature (T _L)	183 ℃	217 ℃
Time Maintained Above: Time (t _L)	60-150 seconds	60-150 seconds
Peak/Classification Temperature (T _p)	215 ℃	240 ℃
Time Within 5°C of Actual Peak Temperature (tp)	<10 seconds	<10 seconds
Ramp-Down Rate	6℃/second max.	6℃/second max.
Time 25 ℃ to Peak Temperature	<6 minutes max.	<6 minutes max.

Note: All temperatures refer to topside of the package, measured on the package body surface.

DONGGUANG OPSCO OPTOELECTRONICS CO., LTD

Dongguang Factory: Side of fast in the east, Yucai Road, Dongshan Country, Qishi Town, Dongguan City.

Dongguan Tel: (769)82632725

Dongguan Fax: (769)82632735

3.5 Heat Generation:

Thermal design of the end product is of paramount importance. Please consider the heat generation of the LED when making the system design. The coefficient of temperature increase per input electric power is affected by the thermal resistance of the circuit board and density of LED placement on the board, as well as components. It is necessary to avoid in tense heat generation and operate within the maximum rating given in this specification. The operating current should be decided after considering the ambient maximum temperature of LEDs

3.6 Electrostatic Discharge & Surge Current:

Electrostatic discharge (ESD) or surge current (EOS) may damage LED.

Precautions such as ESD wrist strap, ESD shoe strap or antistatic gloves must be worn whenever handling of LFD.

All devices, equipment and machinery must be properly grounded.

It is recommended to perform electrical test to screen out ESD failures at final inspection.

It is important to eliminate the possibility of surge current during circuitry design.

3.7 Moisture Proof Package

Cannot take any responsibility for any trouble that are caused by using the LEDs at conditions exceeding our specifications.

The LED light output is strong enough to injure human eyes. Precautions must be taken to prevent looking directly at the LEDs with unaided eyes for more than a few seconds.

The formal specification must be exchanged and signed by both parties before large volume purchase begins.

The appearance and specifications of the product may be modified for improvement without notice.



DONGGUANG OPSCO OPTOELECTRONICS CO., LTD

Dongguang Factory : Side of fast in the east, Yucai Road, Dongshan Country, Qishi Town, Dongguan City.

Dongguan Tel: (769)82632725

Dongguan Fax: (769)82632735

Change History

FCN No.	Date	Rev. No.	Changes/Reason of changes
	2015-05-08	01	Initial Document
	2015-07-09	02	Upgrade parameters
			(~

Items	Signatures	Date
Prepared by	Kevin Zhu	2015-07-09
Checked by		
Approved by		
FCN#		